

Green Products

# **MBR230HW SCHOTTKY RECTIFIER**

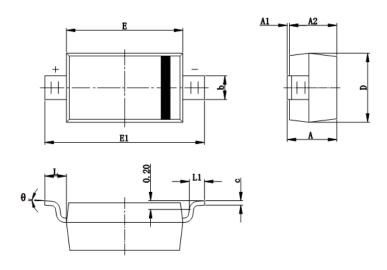
### **Applications:**

- Switching power supply
- Converters
- Free-Wheeling diodes
- Reverse battery protection
- Center tap configuration

### Features:

- 125 °C TJ operation
- Low forward voltage drop
- High purity, high temperature epoxy encapsulation for enhanced mechanical strength and moisture resistance
- High frequency operation
- · Guard ring for enhanced ruggedness and long term reliability
- This is a Pb Free Device
- All SMC parts are traceable to the wafer lot
- Additional testing can be offered upon request

### **Mechanical Dimensions (In mm/Inches)**



| Symbol | Dimensions In Millimeters |       | Dimensions In Inches |       |  |
|--------|---------------------------|-------|----------------------|-------|--|
|        | Min                       | Max   | Min                  | Max   |  |
| Α      | 1.050                     | 1.250 | 0.041                | 0.049 |  |
| A1     | 0.000                     | 0.100 | 0.000                | 0.004 |  |
| A2     | 1.050                     | 1.150 | 0.041                | 0.045 |  |
| b      | 0.450                     | 0.650 | 0.018                | 0.026 |  |
| С      | 0.080                     | 0.150 | 0.003                | 0.006 |  |
| D      | 1.500                     | 1.700 | 0.059                | 0.067 |  |
| E      | 2.600                     | 2.800 | 0.102                | 0.110 |  |
| E1     | 3.550                     | 3.850 | 0.140                | 0.152 |  |
| L      | 0.500 REF                 |       | 0.020 REF            |       |  |
| L1     | 0.250                     | 0.450 | 0.010                | 0.018 |  |
| θ      | 0°                        | 8°    | 0°                   | 8°    |  |

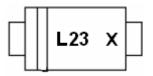
#### **SOD-123**

- China Germany Korea Singapore United States
  - http://www.smc-diodes.comsales@ smc-diodes.com



Green Products

## **Marking Diagram:**



Where X is Date Code

L23 = Part Name

Cautions: Molding resin

Epoxy resin UL:94V-0

## **Ordering Information:**

| Device   | Package   | Shipping         |
|----------|-----------|------------------|
| MDD220UW | SOD-123   | 2000p.co. / rool |
| MBR230HW | (Pb-Free) | 3000pcs / reel   |

For information on tape and reel specifications, including part orientation and tape sizes, please refer to our Tape and Reel Packaging Specification.



Green Products

# **Maximum Ratings and Electrical Characteristics** @T<sub>A</sub>=25°C unless otherwise specified

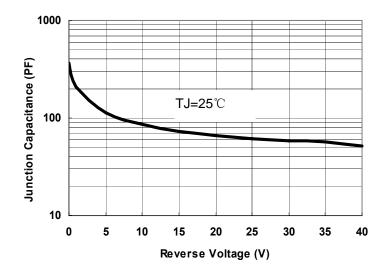
| Characteristic                                                                                                  | Symbol Value                                           |             | Unit |  |
|-----------------------------------------------------------------------------------------------------------------|--------------------------------------------------------|-------------|------|--|
| Peak Repetitive Reverse Voltage Working Peak Reverse Voltage DC Blocking Voltage                                | V <sub>RRM</sub><br>V <sub>RWM</sub><br>V <sub>R</sub> | 30          | V    |  |
| Average Rectified Forward Current (At Rated VR, TL = 105°C)                                                     | Io                                                     | 2           | А    |  |
| Peak Repetitive Forward Current (at rated VR ,square wave,100kHz,TL=95°C)                                       | IFRM                                                   | 4.0         | Α    |  |
| Non-Repetitive Peak Surge Current<br>(Surge Applied at Rated Load Conditions<br>Half-wave, Single Phase, 60 Hz) | İFSM                                                   | 40          | А    |  |
| Operating Junction Temperature Range                                                                            | TJ                                                     | -55 to +125 | °C   |  |
| Storage Temperature Range                                                                                       | T <sub>STG</sub>                                       | -55 to +125 | °C   |  |
| Voltage Rate of Change (rated VR, TJ=25°C)                                                                      | d√/dt                                                  | 10000       | V/μs |  |
| Approximate Weight                                                                                              | wt                                                     | 0.028       | g    |  |
| Case Style                                                                                                      | SOD-123                                                |             |      |  |

| Characteristic                                       |                                                                  | Symbol          | Тур.         | Max.         | Unit |
|------------------------------------------------------|------------------------------------------------------------------|-----------------|--------------|--------------|------|
| Forward Voltage                                      | $@I_F = 1A, T_A = 25^{\circ}C$<br>$@I_F = 2A, T_A = 25^{\circ}C$ | $V_{FM}$        | 0.39<br>0.45 | 0.43<br>0.50 | V    |
| Peak Reverse Current<br>At Rated DC Blocking Voltage | @T <sub>A</sub> = 25°C<br>@T <sub>A</sub> = 100°C                | I <sub>RM</sub> | 0.05<br>15   | 1.0<br>25    | mA   |
| Junction Capacitance (Note 1)                        |                                                                  | Cj              | 110          | 200          | pF   |

Note 1. Measured at 1MHz and applied reverse voltage of 5.0V D.C.



**Green Products** 



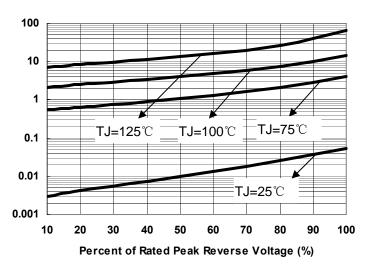


Fig.1-Typical Junction Capacitance

Fig.2-Typical Reverse Characteristics

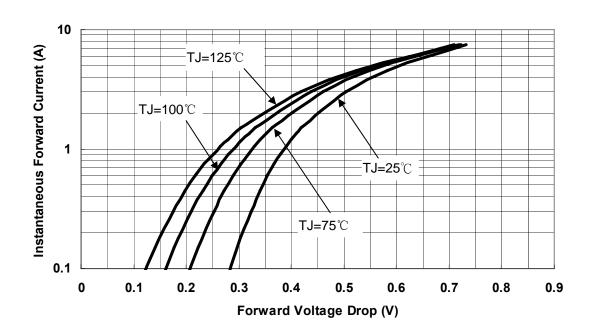


Fig.3-Typical Forward Voltage Drop Characteristics

http://www.smc-diodes.comsales@ smc-diodes.com





**Green Products** 

#### DISCLAIMER:

- 1- The information given herein, including the specifications and dimensions, is subject to change without prior notice to improve product characteristics. Before ordering, purchasers are advised to contact the SMC Sangdest Microelectronics (Nanjing) Co., Ltd sales department for the latest version of the datasheet(s).
- 2- In cases where extremely high reliability is required (such as use in nuclear power control, aerospace and aviation, traffic equipment, medical equipment, and safety equipment), safety should be ensured by using semiconductor devices that feature assured safety or by means of users' fail-safe precautions or other arrangement.
- 3- In no event shall SMC Sangdest Microelectronics (Nanjing) Co., Ltd be liable for any damages that may result from an accident or any other cause during operation of the user's units according to the datasheet(s). SMC Sangdest Microelectronics (Nanjing) Co., Ltd assumes no responsibility for any intellectual property claims or any other problems that may result from applications of information, products or circuits described in the datasheets.
- 4- In no event shall SMC Sangdest Microelectronics (Nanjing) Co., Ltd be liable for any failure in a semiconductor device or any secondary damage resulting from use at a value exceeding the absolute maximum rating.
- 5- No license is granted by the datasheet(s) under any patents or other rights of any third party or SMC Sangdest Microelectronics (Nanjing) Co., Ltd.
- 6- The datasheet(s) may not be reproduced or duplicated, in any form, in whole or part, without the expressed written permission of SMC Sangdest Microelectronics (Nanjing) Co., Ltd.
- 7- The products (technologies) described in the datasheet(s) are not to be provided to any party whose purpose in their application will hinder maintenance of international peace and safety nor are they to be applied to that purpose by their direct purchasers or any third party. When exporting these products (technologies), the necessary procedures are to be taken in accordance with related laws and regulations..